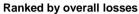
Natural catastrophes 2015 - Annual figures

	The figures of the year 2015	The figures of the year 2014	Average of the last 10 years 2005 - 2014 (Losses adjusted to inflation based on country CPI)	Average of the last 30 years 1985 - 2014 (Losses adjusted to inflation based on country CPI)
Number of documented loss events	1,060	980	870	670
Overall losses in US\$ m	90,000	110,000	180,000	130,000
Insured losses in US\$ m	27,000	31,000	56,000	34,000
Fatalities	23,000	7,700	68,000	54,000

The five largest natural catastrophes 2015





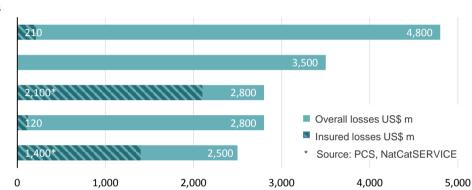
Taifun Mujigae (1-5.10) China, Philippinen

Winter storm (16-25.2) United States, Canada

Taifun Soudelor (2-13.8) China, Taiwan

Severe storms (23-28.5)

United States



Ranked by insured losses

Winter storm (16-25.2) United States, Canada

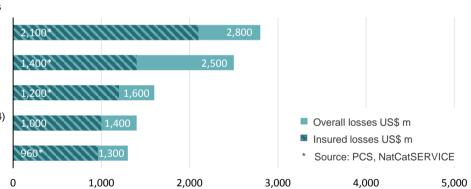
Severe storms (23-28.5)

United States

Severe storms (7-10.4) **United States**

Winter Storm Niklas (30.3-1.4) Europe





Ranked by number of fatalities

